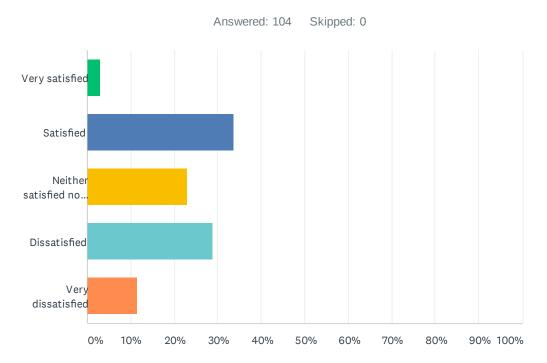
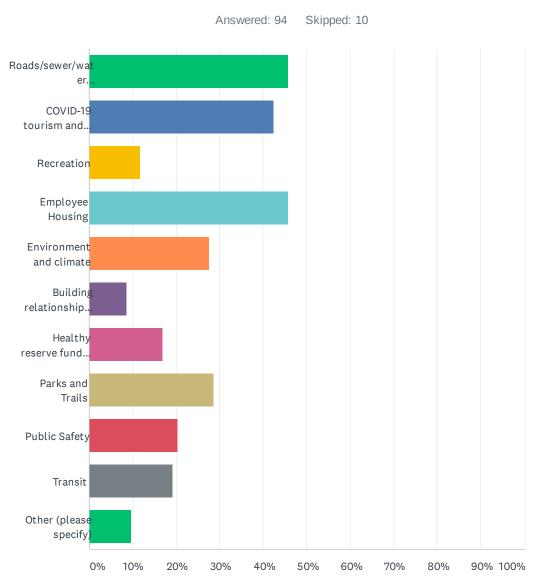
Q1 After viewing the presentation, how satisfied are you with the outlined priorities and spending in the Resort Municipality of Whistler's 2021 Budget?



ANSWER CHOICES	RESPONSES	
Very satisfied	2.88%	3
Satisfied	33.65%	35
Neither satisfied nor dissatisfied	23.08%	24
Dissatisfied	28.85%	30
Very dissatisfied	11.54%	12
TOTAL		104

Q2 What would you say are your preferred priority areas for the RMOW Budget to spend on in 2021?



RMOW 2021 Budget Survey

SurveyMonkey

ANSWER CHOICES	RESPONSES	
Roads/sewer/water infrastructure	45.74%	43
COVID-19 tourism and economic recovery	42.55%	40
Recreation	11.70%	11
Employee Housing	45.74%	43
Environment and climate	27.66%	26
Building relationships with First Nations	8.51%	8
Healthy reserve funds (saving for future years)	17.02%	16
Parks and Trails	28.72%	27
Public Safety	20.21%	19
Transit	19.15%	18
Other (please specify)	9.57%	9
Total Respondents: 94		

Q3 If RMOW staff and Council could only focus on one priority in the community right now, what would that priority be?

Answered: 86 Skipped: 18

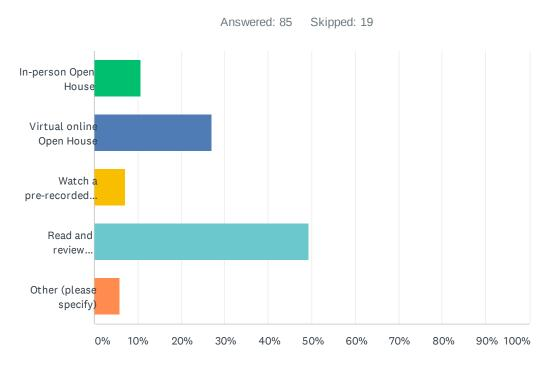
Q4 If you were to choose something to leave out of the 2021 Budget, what would that be?

Answered: 86 Skipped: 18

Q5 Do you have any other comments about the 2021 Budget?

Answered: 85 Skipped: 19

Q6 What is your preferred way to receive information about the RMOW's Annual Budget?



ANSWER CHOICES	RESPONSES	
In-person Open House	10.59%	9
Virtual online Open House	27.06%	23
Watch a pre-recorded video of presentations at whistler.ca	7.06%	6
Read and review materials posted online	49.41%	42
Other (please specify)	5.88%	5
TOTAL		85